IPC_HCMN2101-B5011P07D1603 Release Notes

Zhejiang Uniview Technologies Co., Ltd

IPC_HCMN2101-B5011P07D1603 Release Notes

Keywords: Version information, version upgrade

Abstract: This document provides detailed version information and upgrade procedure for IPC_HCMN2101-B5011P07D1603.

Acronym:

Acronym	Full Name
IPC	IP Camra

Content

1 Version Information	3
1.1 Version Number·····	3
1.2 Release History ·····	3
1.3 Version Mapping Table·····	3
2 Feature Change Description ·····	3
3 Version Upgrade Description ·····	3
4 Version Upgrade Procedure ·····	4
4.1 Upgrade Overview·····	4
4.1.1 Version Upgrade Environment·····	4
4.1.2 Version Upgrade Modes·····	4
4.2 Upgrade Procedure ·····	4
4.2.1 Upgrade Through the Web ······	4

1 Version Information

1.1 Version Number

IPC_HCMN2101-B5011P07D1603

1.2 Release History

Table 1 Released versions

Version No.	Basic Version No.	Released On	Remarks
IPC_HCMN2101-B5011P07D1603	IPC_HCMN2101-B5010D1601	2016-6-8	Improved relese

1.3 Version Mapping Table

Table 2 Version mapping table

Product Mapping Item	Version No. (For External)
NVR301-04-P4	B3202
NVR301-08-P8	B3202

Table 3 Product models and corresponding versions

Product Series	IPC Series
Series	IPC6242、IPC6248
Models	IPC6242 Series: IPC6242SR-X22U、IPC6242SFW-X22U、IPC6242SWH-X22U
	IPC6248 Series: IPC6248SR-X22
Target file name	IPC_HCMN2101-B5011P07D1603.zip

2 Feature Change Description

- 1.Login with IPv6 address.
- 2.Custom time to resume interrupted scheduled patrol.
- 3. Custom time to resume home position.
- 4.Internet access with weak password will be denied.
- 5.Fast forward/backward and timeline bar-dragging when playing queried recordings in Internet Explorer.

3 Version Upgrade Description

None.

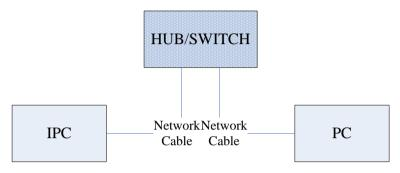
4 Version Upgrade Procedure

4.1 Upgrade Overview

4.1.1 Version Upgrade Environment

1. Network Architecture for Upgrade

Figure 1 Network architecture



As shown in this figure, the version files are stored on the PC that is connected to the IPCs through the network.

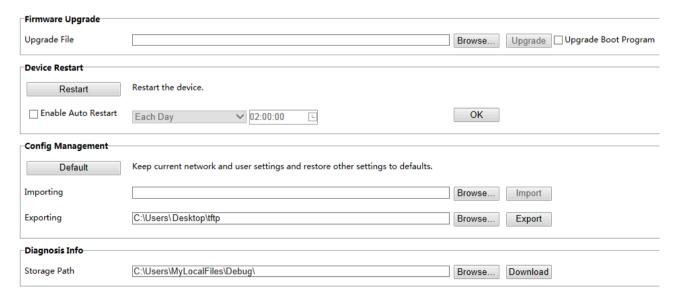
4.1.2 Version Upgrade Modes

You can upgrade through the Web.

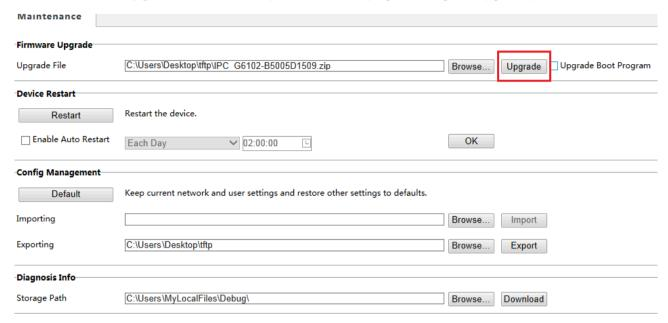
4.2 Upgrade Procedure

4.2.1 Upgrade Through the Web

- (1) Log in to the Web interface as **admin** (default password: 123456).
- (2) Click **System > Maintenance**. The **Maintenance** page is displayed.



- (3) Click **Browse** in the **Firmware Upgrade** area. In the **Select** dialog box that appears, select the upgrade file package, for example, IPC_HCMN2101-XXXXX.zip, and then click **Open**.
- (4) Click **Upgrade**. You cannot operate on other pages during the upgrade process.



(5) Wait till the upgrade is completed. A message appears to indicate successful upgrade and prompt you to log in again after the device restarts.

© 2014-2016, Zhejiang Uniview Technologies Co., Ltd. All Rights Reserved.

No part of this manual may be reproduced or transmitted in any form or by any means without prior written consent of Zhejiang Uniview Technologies Co., Ltd.

The information in this manual is subject to change without notice.